

### **CENTRAL OTTAWA**

210 COLONNADE ROAD SOUTH 613.225.4782

### **OTTAWA EAST**

1528 STAR TOP ROAD 613.748.5000

### **OTTAWA WEST**

435 MOODIE DRIVE 613.820.8000

#### **TORONTO**

24 RONSON DRIVE 416.241.9380



# WHY SHOP AT CLASSIC

- Our trim products are industry leaders. Houses with our trim consistently look and sell for a premium.
- Our products are of consistently high quality, which you can be assured will remain available for future renovations.
- Our experienced staff listen and understand your needs, thereby providing you with an effective solution.
- Our products are always in stock, ready for your installation.
- Our stores are nearby, making it easy to both pick up materials and visit our showroom.
- Our prices reflect value and are below our competition.
- If you don't see what you are looking for give us a call and we will see what we can do.

# **OUR STORY**

Classic has been in the Ottawa Valley for over 30 years. With our consistent honest effort, our company is very fortunate to have expanded to 4 locations and countless homes/renovations and contractors.



# TO THE HOME OWNER

- Great prices
- Four convenient locations
- Very knowledgeable staff
- Delivery available
- In store displays and take home samples
- More then 30 years in business
- Locally owned and managed by people who care
- Large inventory
- Quick and easy service
- Priming services

# **CUSTOM MILLING**

Come in and see us concerning your custom milling needs, either for specific profiles, wood types (Maple, Cherry, Oak etc.), or flexible mouldings. We have a number of custom millings shops, who likely have the knives for your custom millings. At each location we have either a display board, or catalogue to cater to your needs. Custom milling although more expensive than our own products, does provide you with specific needs at reasonable prices.

# **CASINGS & BASEBOARDS**

### **CLASSIC SERIES**

\*See Annex 1.1 for picture reference

Our longest selling profile casing and base.

#### Normal combinations are:

- For larger rooms or 9 ft ceilings, base #3 & casing #6.
- For smaller rooms, base #4 & casing #5.
- For large homes, try base #2 with casing #6 and an accompanying backband.

\*Available in American Yellow Poplar, Pine, Oak, Fingerjoint Pine, and primed white. #3 and #102 are also available in rubber.

```
#6 Casing - 3/4" x 3 3/8"

#3 Base - 3/4" x 5 1/4"

#102 1/4 Round - 11/16" x 11/16"
```

#2 - 3/4" 
$$\times$$
 7 1/4" (See website)  
#3 - 3/4"  $\times$  5 1/4"  
#4 - 3/4"  $\times$  4 1/4"  
#6 - 3/4"  $\times$  3 3/8"  
#5 - 3/4"  $\times$  2 1/2"





#5 Casing - 3/4" x 2 1/2" #4 Base - 3/4" x 4 1/4" #101 Shoe - 7/16" x 11/16"

### **HOPPER SERIES**

The Hopper Series is always in style. This casing accompanied with headers and backbands are particularly striking.

\*Available in Fingerjoint Pine. #101 is also available in rubber.



#### **New Home Trick:**

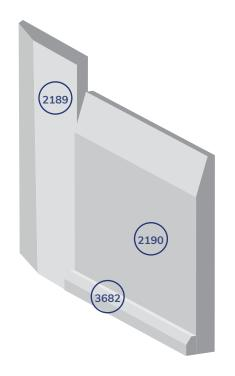
With ¾" thick moulding, you may not need a shoe for hardwood and ceramic areas.

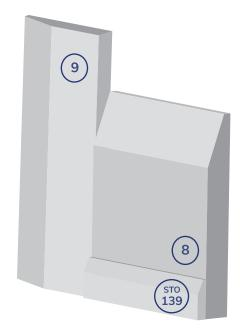
### **GLEBE SERIES**

Design simplicity at its best. Available in American Yellow Poplar, Fingerjoint Pine and MDF.

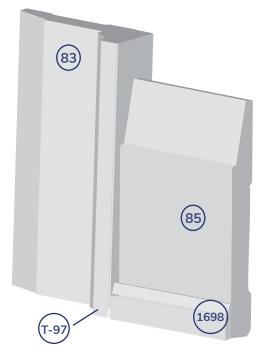
#9 Casing -3/4"  $\times$  3 1/8" #8 Base -3/4"  $\times$  5 1/4" (available in rubber) #STO 139 -1/2"  $\times$  1 1/4"

#7 Base - 3/4" X 7 1/4" (See website)





#2189 Casing - 5/8" X 2 3/4" #2190 Base - 1/2" X 4 3/4" #3862 Shoe - 7/16" X 11/16"



### **CONTEMPORARY SERIES**

\*See Annex 1.2 for picture reference. #1698 is also available in rubber.

#83 Casing - 3/4" x 3 1/2" #85 Base - 3/4" x 5 1/4" #1698 - 1/2" X 1 1/4" #T-97 BACKBAND - 3/4" x 1 1/4"

#### **TORONTO SERIES**

A very elegant design made for larger homes. Also available in Otawa, despite its name!

\*Available in American Yellow Poplar and Fingerjoint Pine.

#T-81 Casing – 3/4" x 3 1/2" #T-80 Base – 3/4" x 7 1/4" #STO 102 – 1/2" x 1 1/2" #T-90 BACKBAND – 3/4" x 1 1/4"

\*Casing shown here with T-90 backband.



### **TUDOR SERIES**



#22 Casing - 3/4" x 3 1/2" #23 Base - 3/4" x 5 1/2" #24 Base - 3/4" x 7 1/4" #STO 175 - 1/2" x 1 3/4"

#### **Renovation Trick:**

When replacing baseboards and casings, select slightly larger profiles and you will cover over paint lines and rough edges.

### **REGENCY SERIES**

An elegant design based from French architecture. Excellent with large crowns. Most popular combination, #37 base with #36 casing.

\*Available in Fingerjoint Pine.


Base Cap - 3/4" X 1 1/4" D4S - 3/4" x 5 1/2"


**#37** – 3/4" x 5 1/4"


 $#36s - 3/4" \times 4 1/4"$  (See website)

#**36** – 3/4" x 3 1/2"

 $#35 - 3/4" \times 2 1/2"$  (See website)







### **New Home Trick:**

To lower costs by using the larger size casings and baseboards in your formal areas and decrease by one size for your bedrooms etc.


### **SHERWOOD SERIES**

Chosen for finer homes for the last 100 years.

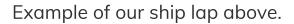
\*Available in Fingerjoint Pine.



**Base:** #50 -3/4"  $\times$  7 1/4"



**Cap: #51** – 3/4" x 2 1/4"



\*Available in two sizes 2 sizes  $\frac{1}{2}$ " X 7  $\frac{1}{2}$ " and  $\frac{1}{2}$  x 5  $\frac{1}{2}$ "



### **SIMPLICITY SERIES**

These are great dividers. By choosing different colours of wall paint, you can make hallways look larger and more beautiful.

\*The simplicity series is now available in MDF.

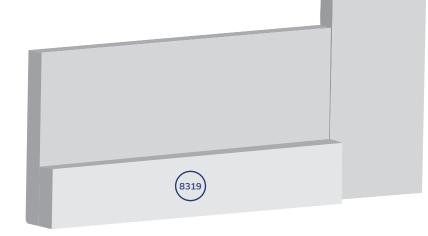
**Base:**  $D4s - 3/4" \times 5 1/2"$ 

**Casing:** D4s - 3/4"  $\times 3 1/2$ " or D45 - 3/4"  $\times 2 1/2$ "

**Header:** D45 – 3/4" x 4 1/2" or 3/4" x 5 1/2"


**Shoe #8319** – 3/8" x 1 1/4"

\*D4S means material has been dressed on all 4 sides.



### **BEVEL SERIES**

#214 Casing - 3/4" x 2 1/2" #508 Base - 3/4" x 5 1/4"



# **HEADERS**


\*See Annex 1.3 for picture reference

Headers over formal doorways, living room or dining room entrances are very appealing.

Headers can be either one piece or custom made from a selection of our profiles.

**T-89 Header** - 1 3/4"  $\times$  5 1/4" \* Excellent one piece header.

**T-91** Header – 1 3/4" × 1 1/2"




# **QUALITY CROWN MOULDINGS**

A sample of our quality Crown Mouldings.

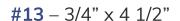
\*See Annex 1.4 for picture reference


Crowns continue to grow in popularity. For an 8 foot ceiling, use a 4 ½" crown and for a 9 foot ceiling use a 5 ½" crown.


\*All crowns available in fingerpoint Pine.



#13a - 3/4" x 5 1/2" Crown for a 9 foot ceiling or larger.








#14 - 3/4" x 3 1/2" For small rooms, lower ceilings or on cabinets


\* Also available in Clear Pine & Oak


\*See Annex 1.5 for picture reference



#16 - 3/4" x 7 1/4" Very large crown.

 $#12a - 3/4" \times 5 1/2"$ More decorative choice.






#12 - 3/4"  $\times$  4 1/2" More decorative crown.

\*See Annex 1.6 for picture reference



#11 – 3/4" x 4 1/2" Plain cove to be used alone or in conjunction with other trim.





#39 – 3/4" x 2 1/2"
Decorative crown for headers and cabinets

<sup>\*</sup> Also available in Oak

# MDF - Medium Density Fiberboard

### **COLONIAL SERIES**

We carry a growing number of MDF products including economy and up scale profiles.

MDF is popular due to its price and is primed. MDF is ideal for bedrooms and low traffic areas.

Compared to the "Big Box" stores, you will find our products are extremely well priced.

#7705 Casing - 5/8" x 2 3/4" #5706 Base - 3/8" x 3 7/8" #101 Shoe - 7/16" x 11/16" (available in rubber)





#954 Casing - 3/4" x 3 1/2" #955 Base - 5/8" x 5 9/16" (available in rubber)

#102 1/4 Round - 11/16"  $\times 11/16$ " (available in rubber)

### Tip:

Install chair rail 1 ½" above your baseboard to achieve a more impressive look.

### **TUDOR**



#1113 Casing - 3/4" x 3 1/2" #239 Base - 5/8" x 5 1/2"

#### **CONTEMPORARY**



#1705 Casing - 3/4" x 3 1/2" #1692 Base - 5/8" x 5 1/2" #7736 Casing — 3/4" x 3 1/2" #5737 Base — 5/8" x 5 1/2" (available in rubber)

### **CHAMFERED**

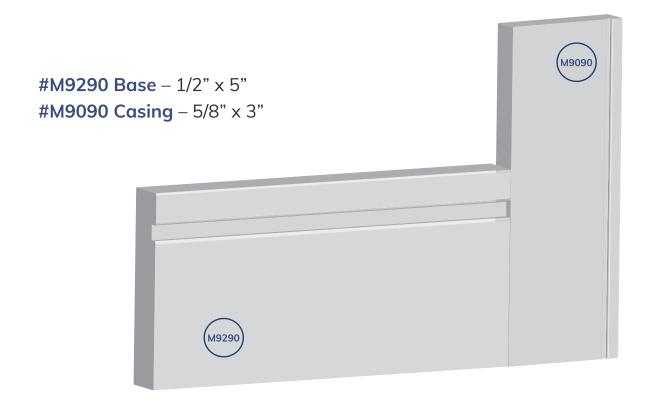


#1737 Casing -3/4" x 3 1/2" #3533 Base -5/8" x 5 1/2" (available in rubber)

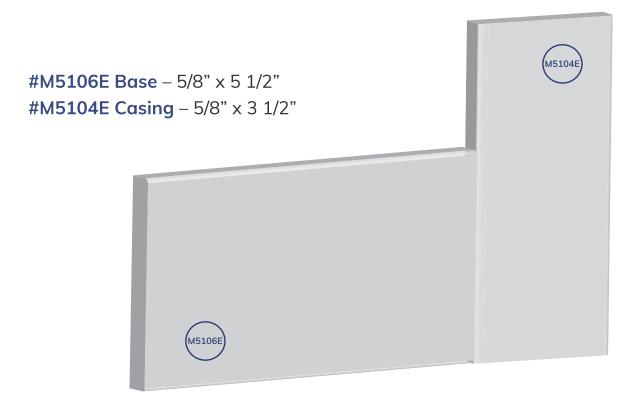
### **ZEN**



### **WEST END**



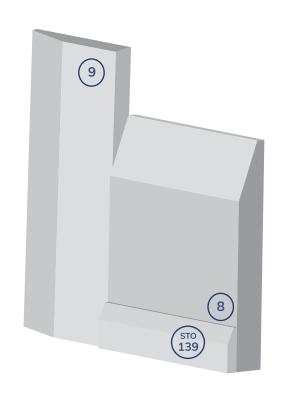
### **FLAT EASED EDGE**



### **GLEBE SERIES**

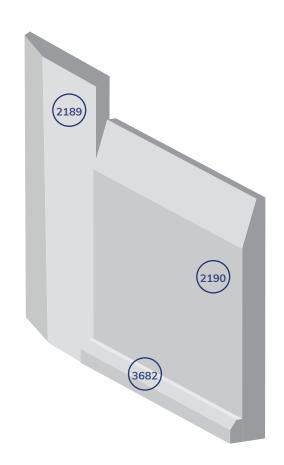
#GL 7 - 
$$3/4$$
" x 7  $1/4$ " (See website)  
#GL 8 -  $3/4$ " x 5  $1/2$ "  
#GL 9 -  $3/4$ " x 3  $1/8$ "

#9 MDF Casing - 3/4" x 3 1/8" #8 MDF Base - 3/4" x 5 1/2" #STO 139 - 1/2" x 1 1/4"



### **ECONOMY GLEBE**

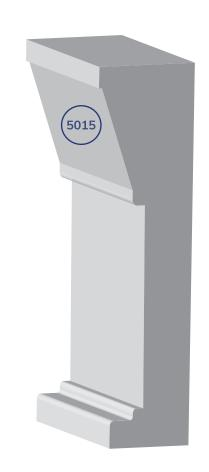
#2189 Case -5/8" x 2 3/4" #2190 Base -1/2" x 4 3/4" #3682 Shoe -7/16" x 11/16" (available in wood)



### **HEADERS**

#**5015** Header – 1 1/2" x 5 1/2"





#**7712** Header – 1" x 3 5/8"









**#5180** – 5/8" x 4 1/8"

**#5980** – 5/8" × 5 1/4"





#**5982** – 5/8" x 4 1/2"

### **ECONOMY SERIES**

### Primed Fingerjoint Moulding

**#621 Casing Colonial** – 3/8" x 2 1/8" (See website)

#623 Casing Colonial – 3/8" x 2 1/2"

#**705** Casing Colonial – 5/8" x 2 3/4"

#111 Casing Bevel – 3/8" x 2 1/2"

**#110 Casing Bevel** – 3/8" x 2 1/8" (See website)

#622 Baseboard Colonial - 3/8" x 3 1/8"

#624 Baseboard Colonial - 5/16" x 4 1/8"

#130 Baseboard Bevel  $-5/16" \times 31/8"$ 

#623 Casing – 3/8" x 2 1/2" #622 Base – 3/8" x 3 1/8"



#111 Casing – 3/8" x 2 1/2" #130 Base – 5/16" x 3 1/8"



#705 Casing -5/8"  $\times 23/4$ " #624 Base -5/16"  $\times 41/8$ " #101 Shoe -7/16"  $\times 11/16$ " (available in rubber)



# **CHAIR RAILS**

\*See Annex 1.7 for picture reference

These are great dividers. By choosing different colours of paint on the walls, you can make hallways look larger and more beautiful.

#21 Chair Rail – 3/4" x 2 1/2"

#689 Small Chair Rail – 3/4" x 1 3/4"

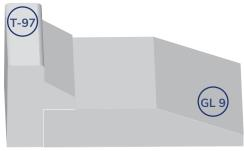




#### **BACKBANDS**

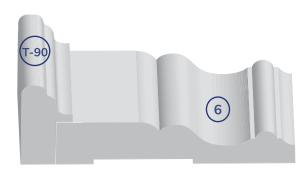
Combine a backband with your casing to provide a more tailored look for both door casings and chair rails.

**#T-97 Backband** – 3/4" x 1 3/8" with **#GL9 Casing** 



**#T-90 Backband** – 3/4" x 1 3/8" with **#6 Casing** 







### Tip:

Use where gaps exist between baseboards and floors. If you don't like quarter round, try #28 as a classy alternative.

# MULLIONS

\*See Annex 1.8 for picture reference

#26A Mullion – 3/4" × 1 1/4"




#34 Sills - 1 1/4" x 5 1/2"

# **FLOORING ACCESSORIES**

\*See Annex 1.9 for picture reference

All available in oak and maple.

**FULL NOSING** – 5/4" × 4 1/2"



**RED 202 | THRESHOLD** 2 1/4" x 3/4"



**RED 116 | "T" REDUCER** 1/2" × 1 3/4"



RED 114 | LAMINATE FLOOR REDUCER – 1/2" x 1 1/16"



### DRESSED FOUR SIDES STOCK - Fingerjoint Products Available Primed

AVAILABLE IN	PINE 7' LENGTH	FINGERJOINT PINE 16'	OAK 6-12'	FINGERJOINT CHILEAN PRIMED16'
1" X 2"		x		X
1" X 3"		X		X
1" X 4"	X	X		X
1" X 5"	X	X	X	X
1" X 6"	X	X		X
1" X 6 5/8"	X	X	X	
1" X 8"	X	X		X
1" X 10"	X			X
1" X 12"				X

# DOORS

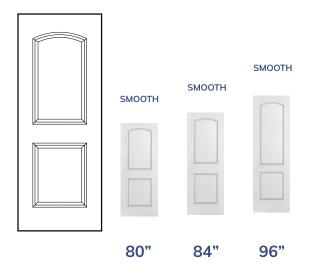
We are best known for our high quality door jamb kits. This includes full  $^{3}/_{4}$ " jambs, custom door stop and 3 hinges, all pre-hung or pre-machined for fast assembly.



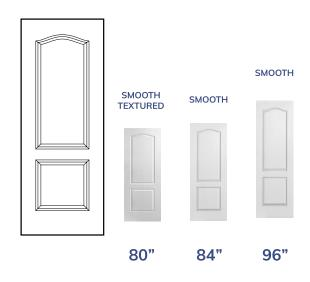
When buying a door kit please provide the door swing as illustrated.

#### **6 PANEL** 2 PANEL sмоотн SMOOTH **TEXTURED** SMOOTH SMOOTH **TEXTURED** \*SMOOTH \*SMOOTH TEXTURED 96" 80" 84" 80" 96" 84"

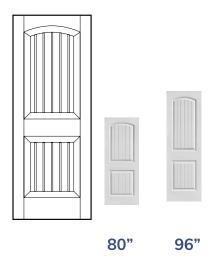
### 2 PANEL ROMAN



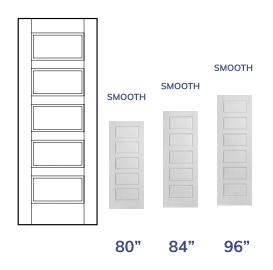
### **2 PANEL ARCH-TOP**



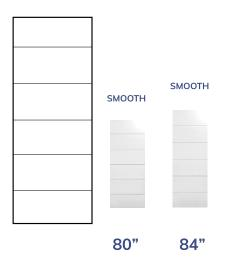
### **CHEYENNE**



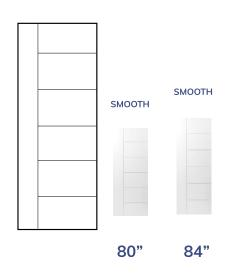
### **RIVERSIDE**



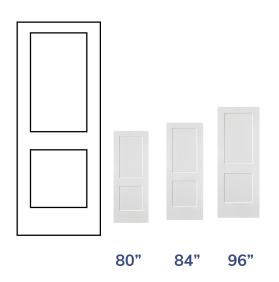
### **MELROSE**



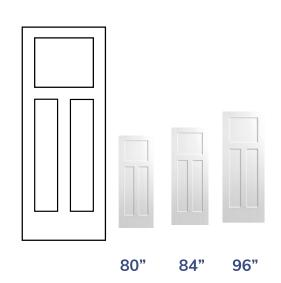
### **BERKLEY**



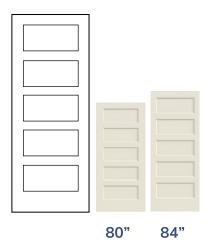
### **LOGAN**



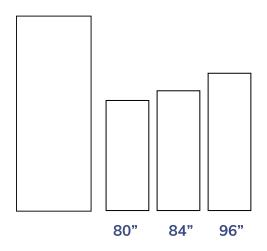
### **WINSLOW**



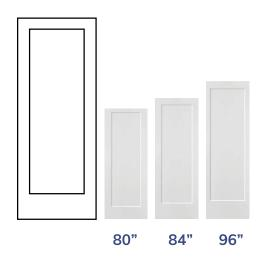
### CONMORE



### **FLUSH HARDBOARD DOOR**



### LINCOLN PARK





### **FRENCH DOORS**

\* All French doors are special order

Many options: Paint Grade, Oak, Maple, Pine, Cherry, Knotty Pine, Douglas Fir \*See our showroom for different styles and glass options.

Wood Rail – 4 3/8 (see C30, C40, C55) Wood Bar – 1 1/4 (see 1501-1596)



### **WOOD DOORS**

\* All wood doors are special order

Available in Shaker or Raised Panel.

C22

C25

C26

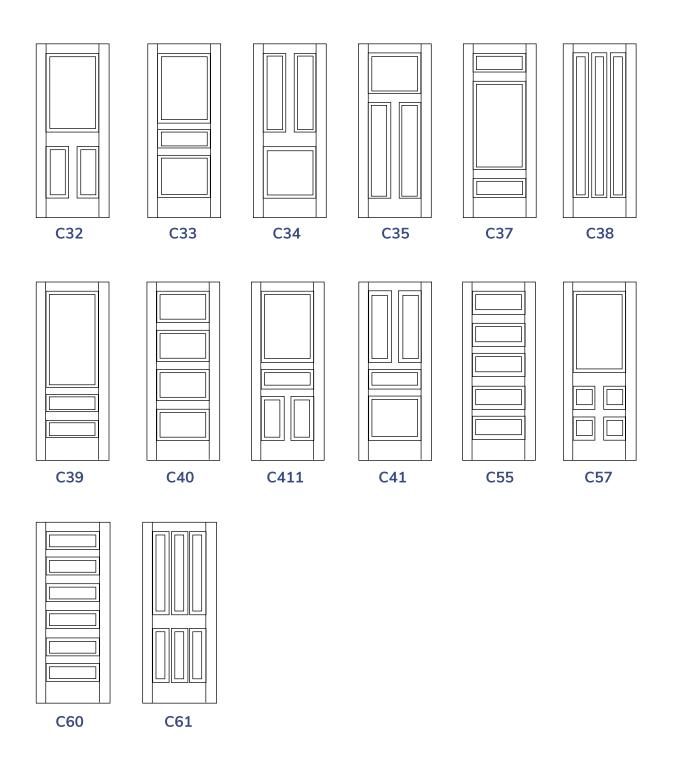
C30

C31

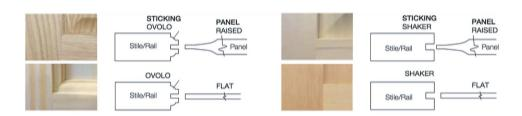
Solid Core wood doors, Paint Grade. Oak, Maple, Pine, Cherry, Knotty Pine, Douglas Fir.

# 1 PANEL SHAKER **3 PANEL SHAKER** 80" 84" 96" 80" 84" 96" **5 PANEL SHAKER** 80" 84" 96"

**C21** 



### **SELECT YOUR PROFILE - STICKING AND PANEL OPTIONS**




# **NEW AT CLASSICS**

Modern hollow core doors. Shaker look at hollow core pricing! 3 beautiful styles to choose from.

\*Also available in solid core for better sound proofing if needed.







# HINGES



**3x3 Satin Nickel** Square Corners 820NB-B



**3x3 Flat Back**Square Corners
820NB-B



3x3 Satin Nickel Round Corners 2820NB-B



**3x3 Antique Nickel** Round Corners 2820AN-B



**3x3 Flat Back**Round Corners
2820FB-B



3x3 Oil Rubbed Bronze Round Corners 28200RB-B



**3x3 Brass**Round Corners
2820B-B



**3.5x3.5 Black** Square Corners 821FB-B



**3x3 Ball Bearing**Satin Nickel
Square Corners
B848C1533



**3.5x3.5 Ball Bearing**Satin Nickel
Square Corners
821NB-B



**3.5x3.5 Ball Bearing**Satin Nickel
Round Corners
428212NBB



**3.5x3.5 Ball Bearing**Black
Round Corners
428212FB-B



4.5x4 Ball Bearing Spring Satin Nickel

Satin Nickel Square Corners 5823NB-B1



4.5x4 Ball Bearing Spring Black

Black Square Corners 5823FB-B1

### DOOR HARDWARE

We carry a complete line of interior door hardware. As always, we have selected products of high quality which we can offer to you at very competitive prices.

When ordering certain door sets, you will need to determine if they are left or right hand. All are available in regular, dummy and lockable modes.

Quality material and high grade finishes.

Available in satin nickel, black, bronze, and brass.

For more finish options, please visit the Canaropa website: canaropa.com/product-category/residential-door-locks/

### **KNOBS**



### **CONDO SERIES - TECHNICA SERIES**

Linea and Flat are also available with a square rosette back.



### **LEVERS**

**MANHATTEN** 

Quality but inexpensive - Signature Series



**INTERSECT** 

### **FINISHES**

Several finishes are available in door hardware products. Here are a few popular finishes:

For more information on available finishes, please check with one of our sales associates.



### **SUPPLIES**

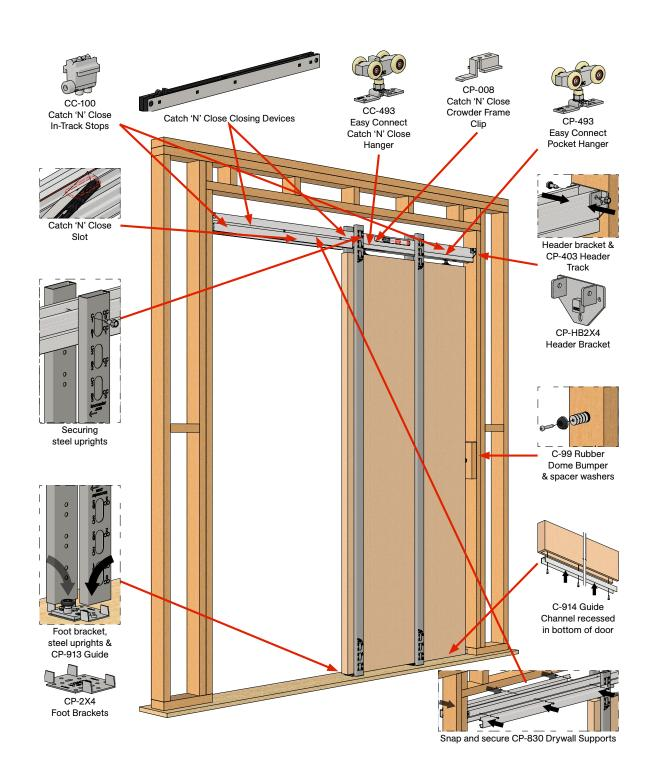


<sup>\*</sup> We now carry Caulking and Cedar Shims.

### K. N. CROWDER (KNC) SYSTEMS

Commercial grade pocket door systems by K.N. Crowder available for 2X6 and 2X4 walls in 80"-84" and 96" tall.

kncrowder.com/slidingdoor/pocket-door-systems







### **POCKET DOOR KIT**


### **SLIDING DOOR KIT**



CUT TO SIZE KIT 96', 72', 60', 48'



CUT TO SIZE KIT 96', 72', 60', 48'




# **ANNEX 1**



















#### **CENTRAL OTTAWA**

210 COLONNADE ROAD SOUTH NEPEAN, ON K2E 7L5

P: 613.225.4782

#### HOURS:

7:30 - 4:30 MON-THURS 8:00 - 4:30 FRI

9:00 - 12:00 SAT

#### **OTTAWA EAST**

1528 STAR TOP ROAD OTTAWA, ON K1B 3W6

P: 613.748.5000

#### **HOURS:**

7:30 - 4:00 MON-FRI 9:00 - 12:00 SAT

#### **OTTAWA WEST**

435 MOODIE DRIVE NEPEAN, ON K2H 8A5

P: 613.820.8000

#### HOURS:

8:00 - 4:30 MON-FRI 9:00 - 12:00 SAT

### **TORONTO**

24 RONSON DRIVE TORONTO, ON M9W 1B4

P: 416.241.9380

#### HOURS:

7:30 - 4:00 MON-FRI 9:00 - 12:00 SAT

